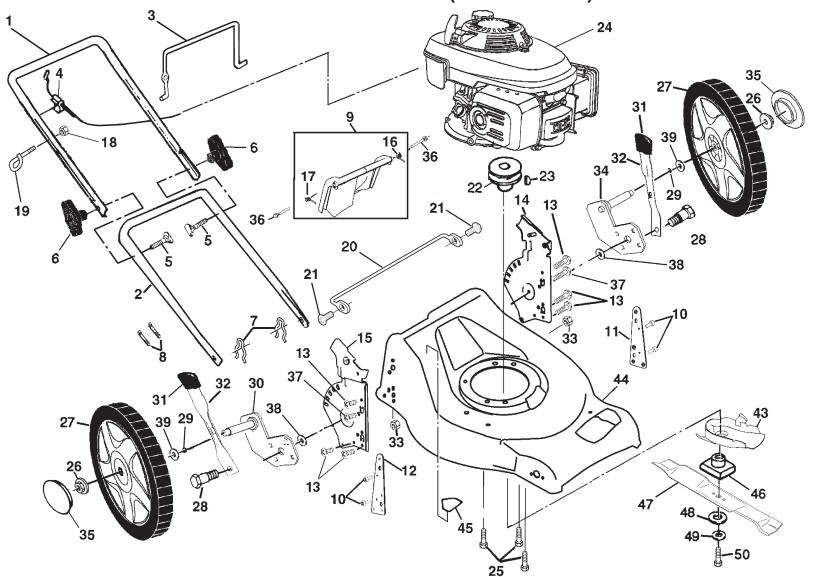


REPAIR PARTS MANUAL MODEL NUMBER BH55Y21RHA Rotary Lawn Mower



532 18 92-21 Rev. 1 02.11.04 BY

Printed in U.S.A.



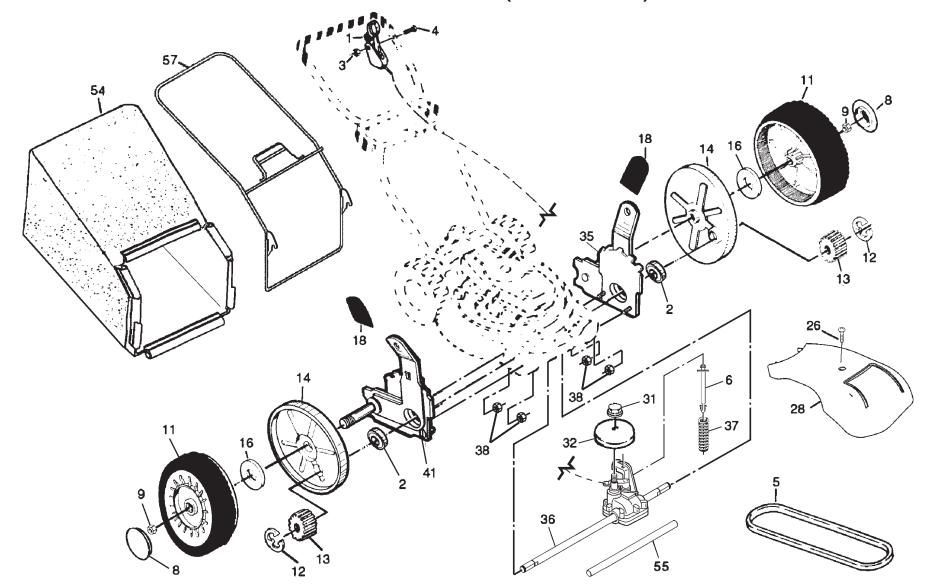
ROTARY LAWN MOWER - - MODEL NO. BH55Y21RH (BH55Y21RHA) - PRODUCT NO. 964 77 46-01

 \mathbf{N}

ROTARY LAWN MOWER - - MODEL NO. BH55Y21RH (BH55Y21RHA) - PRODUCT NO. 964 77 46-01

KEY NO.	PART NO.	DESCRIPTION	KEY NO.	PART NO.	DESCRIPTION
NO.	NO.		NO.	NO.	DESCRIPTION
1	532 17 76-98	Upper Handle	27	532 18 05-52	Wheel
2	532 15 36-05	Lower Handle	28	532 16 08-28	Shoulder Bolt 5/16-18 x .33
3	532 14 67-71	Control Bar	29	532 18 81-52	O-Ring
4	532 18 27-55	Engine Zone Control Cable	30	532 18 25-41	Axle Arm Assembly, RR
5	532 13 19-59	Handle Bolt	31	532 19 00-69	Selector Knob
6	532 13 63-76	Handle Knob	32	532 18 25-37	Selector Spring
7	532 05 17-93	Hairpin Cotter	33	873 80 05-00	Locknut
8	532 06 64-26	Wire Tie	34	532 18 25-42	Axle Arm Assembly, LR
9	532 18 04-79	Rear Door Kit (Includes Key Numbers 16 and 17)	35	532 18 55-73	Hubcap
10	532 12 84-15	Pop Rivet	36	532 18 41-93	Bolt
11	532 18 25-38	Support Bracket, LH	37	532 15 00-78	Thread Cutting Screw w/Sems 5/16-18 x 3/4
12	532 18 25-39	Support Bracket, RH	38	532 18 39-01	Spacer
13	817 06 04-10	Screw 1/4-20 x 5/8	39	532 08 83-48	Washer, Flat 3/8
14	532 18 25-43	Handle Bracket Assembly (Left)	43	532 17 50-83	Bottom Belt Cover
15	532 18 25-45	Handle Bracket Assembly (Right)	44	532 18 92-22	Kit, Lawn Mower Housing
16	532 18 00-71	Spring, LH			(Includes Key Numbers 10, 11, 12 and 45)
17	532 18 00-72	Spring, RH	45	532 18 21-66	Danger Decal
18	532 13 20-04	Keps Locknut 1/4-20	46	532 18 46-32	Blade Adapter
19	532 17 95-85	Rope Guide	47	532 16 58-33	Blade, 21"
20	532 17 92-05	Foot Guard, C.E.	48	532 85 10-74	Hardened Washer
21	532 05 45-83	Screw, Tapping 1/4-20 x 1/2	49	532 85 02-63	Helical Washer 3/8-24 x 1-3/8 Grade 8
22	532 18 49-41	Engine Pulley	50	532 85 10-84	Hex Head Machine Screw 3/8-24 x 1-3/8 Grade 8
23	532 18 77-23	Hi-Pro Key		532 18 21-34	Decal, Self-Propelled, Internal (not shown)
24		Engine, Honda, Model Number GCV160		532 18 92-20	Operator's Manual, European
		(order parts from engine manufacturer)		532 18 92-21	Repair Parts Manual
25	532 15 04-06	Screw, Hex Head, Threaded, Rolled 3/8-16 x 1-1/8			
26	532 08 39-23	Nut, Hex, Flanged	NOTE	: All component dim	ensions given in U.S. inches.

1 inch = 25.4 mm

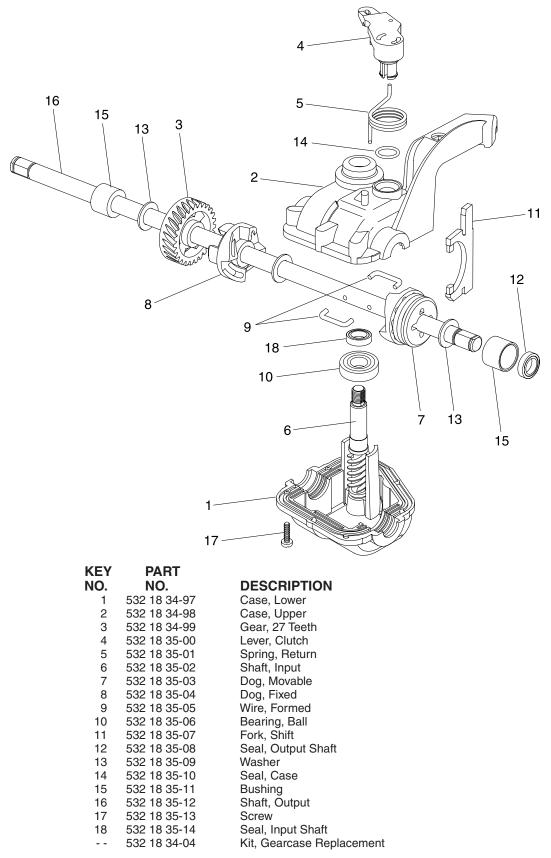


ROTARY LAWN MOWER - - MODEL NO. BH55Y21RH (BH55Y21RHA) - PRODUCT NO. 964 77 46-01

ROTARY LAWN MOWER - - MODEL NO. BH55Y21RH (BH55Y21RHA) - PRODUCT NO. 964 77 46-01

KEY	PART		KEY	PART		
NO.	NO.	DESCRIPTION	NO.	NO.	DESCRIPTION	
1	532 18 45-88	Control Cable Assembly	28	532 18 14-67	Drive Cover	
2	532 08 80-58	Bearing, Wheel Adjuster	31	532 13 20-10	Hex Flange Nut	
3	532 75 11-52	Locknut #10-24	32	532 18 94-07	Drive Pulley	
4	532 15 87-55	Hex Washer Head Screw 1/4-20 x 2.12	35	532 15 15-21	Kit, Wheel Adjuster, LH	
5	532 17 54-36	V-Belt			(Includes Knob and Bearing)	
6	532 15 04-95	Spring Retainer	36	532 18 01-84	Gear Case Assembly (See Breakdown)	
8	532 18 06-26	Hubcap	37	532 13 70-90	Spring	
9	532 14 52-12	Locknut	38	873 80 04-00	Locknut 1/4-20	
11	532 18 07-75	Wheel & Tire Assembly	41	532 15 15-20	Kit, Wheel Adjuster, RH	
12	812 00 00-58	E-Ring			(Includes Knob and Bearing)	
13	532 13 70-54	Pinion	54	532 19 09-21	Grassbag Assembly	
14	532 18 05-04	Dust Cover	55	532 17 57-39	Driveshaft Cover	
16	532 06 77-25	Washer 1/2 x 1-1/2 x .134	57	532 18 88-15	Frame, Grassbag	
18	532 70 10-37	Selector Knob			-	
26	532 17 52-62	Pan Head Tapping Screw #10-24 x 2-3/4	NOTE: All component dimensions given in U.S. inches. 1 inch = 25.4 mm			

ROTARY LAWN MOWER - - MODEL NUMBER BH55Y21RH (BH55Y21RHA) - PRODUCT NUMBER 964 77 46-01 GEARCASE ASSEMBLY - PART NUMBER 532 18 01-84



NOTE: Use Dow Corning #709 to reseal Gear Case Halves.

LIMITED WARRANTY

The Manufacturer warrants to the original consumer purchaser that this product as manufactured is free from defects in materials and workmanship. For a period of two (2) years from date of purchase by the original consumer purchaser, we will repair or replace, at our option, without charge for parts or labor incurred in replacing parts, any part which we find to be defective due to materials or workmanship. This Warranty is subject to the following limitations and exclusions.

- 1. This warranty does not apply to the engine. Please contact your nearest dealer where they will send the machine to the engine manufacturer.
- 2. Transportation charges for the movement of any power equipment unit or attachment are the responsibility of the purchaser. Transportation charges for any parts submitted for replacement under this warranty must be paid by the purchaser unless such return is requested by your dealer.
- 3. Battery Warranty: On products equipped with a Battery, we will replace, without charge to you, any battery which we find to be defective in manufacture, during the first ninety (90) days of ownership. After ninety (90) days, we will exchange the Battery, charging you 1/12 of the price of a new Battery for each full month from the date of the original sale. Battery must be maintained in accordance with the instructions furnished.
- 4. The Warranty period for any products used for rental or commercial purposes is limited to 90 days from the date of original purchase.
- 5. This Warranty applies only to products which have been properly assembled, adjusted, operated, and maintained in accordance with the instructions furnished. This Warranty does not apply to any product which has been subjected to alteration, misuse, abuse, improper assembly or installation, delivery damage, or to normal wear of the product.
- 6. Exclusions: Excluded from this Warranty are belts, blades, blade adapters, normal wear, normal adjustments, standard hardware and normal maintenance.
- 7. In case of any problem within the boundaries of this warranty, contact the nearest department store, indicate the model number, serial number and the date of purchase of your machine. This warranty does not apply to accidental damages. All implicit warranties are limited to the same time frames. Or contact:

E.M. Services 54 Rue Lambrechts 92400 Courbevoie France Telephone: (1) 46678078 Fax: (1) 46678095

THIS WARRANTY DOES NOT APPLY TO INCIDENTAL OR CONSEQUENTIAL DAMAGES. ANY IMPLIED WARRANTIES ARE LIMITED TO THE SAME TIME PERIODS STATED HEREIN.

